









arrive at The London Eye by coach.










You can look at the map for directions.

A BLALL T. Ww. A









2





There are two entrances to the ticket office!







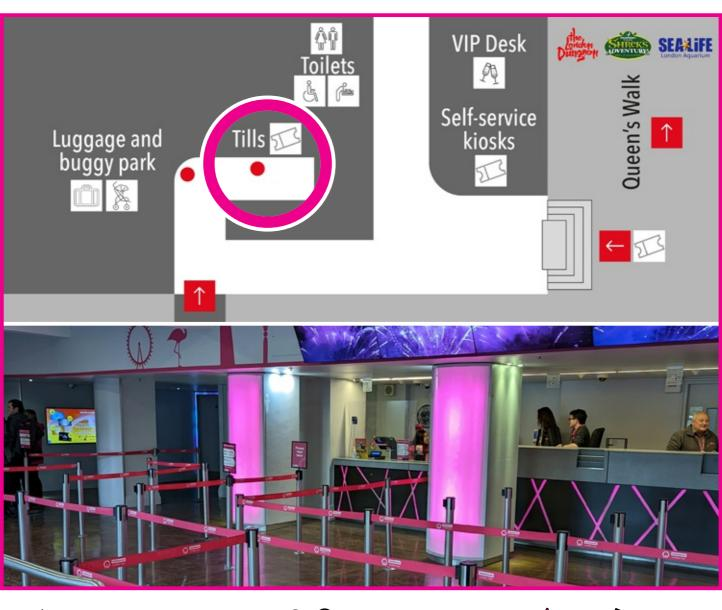
1

ACTUAL MA

There are no steps at entrance























You can

purchase

tickets

or ask for help

at

the tills circled on

the map.



These tills



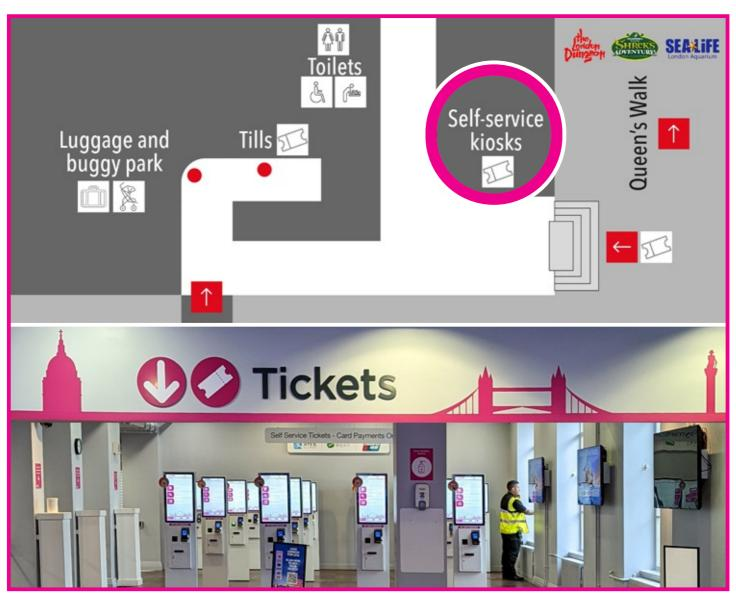
are



wheelchair accessible.



















You can purchase tickets on our Kiosks circled on the map.















You can

store

luggage in our ticket office.









Storage costs

five pounds

per item.

A SULLING A CONTRACT OF THE SECOND OF THE SE















down




There are accessible toilets

this corridor.















There are also

toilets downstairs.







are next to the accessible toilets. ALANIA A CELILAR MAR













There are different types of ticket.











A London Eye ticket

has

a barcode that can be scanned.













After


scanning your ticket

You can

join



















You can

join

a fast track

queue

or standard

queue.





AND LILLE LINE AND INCOME.











If you have a wheelchair and want assistance

help.

















Everyone has to be searched by a friendly security officer.











must also look inside



Big









may be put through the bag scanner.













You can have a photo in front of a green screen.











AND LIVE AS A STATE OF THE SECOND SEC







You can

view

the photos with different backgrounds



















After the green screen,

you

must

queue for a short time.

















behind the gate.







Get ready to get onto the pod. MARIALINA () LILLAY















Our staff will call you forward to board the pod!





The pod will be moving slowly.















The pod

can

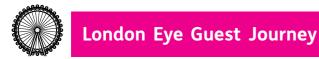
stop to

help


wheelchairs board

using

ramp.

















There is a bench to sit on

the pod.













You will

announcements about your ride from speakers in the ceiling.











Pod







will move through the North Tower







The North tower holds up The London Eye













You will

see the machines that help The London Eye go around.









is your first Next

view

of London.



















press this button to speak to the ride controller if you need You can

help.















Near the end of your ride you can have a photo taken.















You will



stand

in

the photo










The photo is taken from outside the pod.



















At the end of your ride, our staff will call you forward to leave the pod!





The pod will be moving slowly.







stop









The pod

can

to


help

wheelchairs

using

ramp.

















You will go down a ramp and you can tell us about your ride.







Use the screen to tell us what you think. AND LINE A COLLULAR MAR

















You can

see

your photos at the end of the ramp.












your photo,

you can

buy it. ALLE THE ASSESSMENT OF THE PARTY OF THE PART

















You can

buy

souvenirs

in our

gift shop.

















The entrance to

pier

is next to The London Eye.










You can find out about

all our

boat services.
























You can

walk down

our Pier

River Cruise or


other

boat services.


















There is a ramp to board The River Cruise.





















There is an

upper

and

with seating.











There is

with food on the lower















There is an accessible toilet at the back of the boat.



















a wheelchair lift

access

the lower

deck.









You can





our staff for help at any time.









MANUAL AND LIVE TO THE RESIDENCE OF THE PARTY OF THE PART Our staff will be wearing this uniform.



















You can buy

slushies

slush cart!